

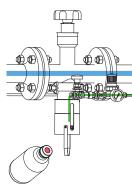
DOPAK® Process Sampler Type DPT

in line, continuous needle purge configuration (H2)



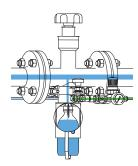
The ability to install the sampler directly in the process line ensures optimal retrieval of a representative, contamination free sample. The DPT type of sampler in continuous needle purge configuration allows the product to flow directly into the sampler via an in line sample valve and to purge the needle assembly continuously before and after sampling.

1 OPERATION/FUNCTION



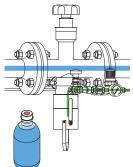
0 - off

Provide a new septum on your sample bottle. Insert the sample bottle, with cap and septum into the sleeve until the septum is pierced by the needles. Put the bottle retaining clip in place. A flow of inert gas purges needle assembly and sample bottle continuously.



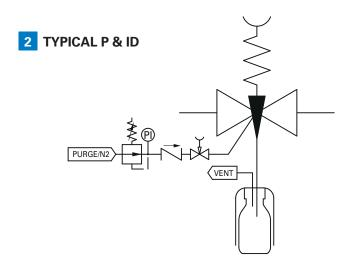
1 - sample

Turn the knob in the "sample" position allowing the product to flow into the sample bottle. When the required amount has been taken, turn the knob to the "off" position.



2 - off

A flow of inert gas purges needle assembly and sample bottle continuously. Remove the bottle retaining clip and pull the bottle out from the sleeve. The septum reseals automatically.





3 FEATURES/ADVANTAGES/PROPERTIES

Sampling directly under process conditions

Low pressure application

Representative sampling

Zero dead volume

Closed sampling

Continuous purging of needle assembly

and sample bottle

4 BASIC SPECIFICATIONS

Material Sleeve type	SS316, SS316L. 60cc sleeve with bottle retaining clip.	T
Needle assembly	Single piece VTO needle assembly with vent to outlet connection 1/4" FNPT. Process/vent needle ID: 1.35 mm.	The contract to
Valve	In line valve. PTFE seats Viton A O-ring. Pressure range 16 bar @ 20°C. Temperature range -40/+140°C (-40/+392°F).	0 400
Operation	Manual.	0
Connections	Process: 1-150 lbs. RF ANSI B16.5 flanges. Vent/purge: 1/4" FNPT.	
Please note:	the above is a basic specification only. DOPAK® Samplers can be offered with a wide variety of options as mentioned below.	е

5 OPTIONS

Lockable handle Exotic materials

Enclosure → Larger/smaller sample size

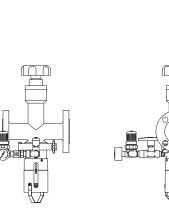
Steam sterilising cap Spindle extension Welded connection Bellow seals

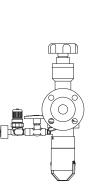
PFA lined valve Spring return handle Wafer style valve Steam jacket

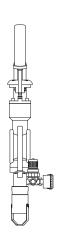
For more information please refer to our sheets:

Options for DOPAK® process samplers, sampling into a bottle.

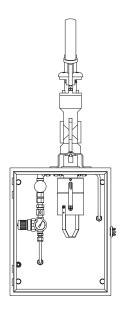
Components for DOPAK® process samplers.











Dopak PFT Corp.

Dovianus BV Houston, Texas 77041, USA Bergschenhoek, The Netherlands

713-460-8311 +31 10 524 20 00 Phone Phone Fax 713-460-8578 Fax +31 10 524 20 29

E-mail info-dopak@cranecpe.com E-mail info-dovianus@cranecpe.com